Unwrapping a present



1. Pick up present

2. Turn over

•



3. Slide hand/finger under flap of paper



5. Turn present

4. Pull/rip paper

6. Slide hand/finger under another flap of paper

• 2013

www.special-learning.com © 2013 Special Learning Inc. All rights reserved.



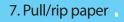






Unwrapping a present



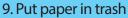






8. Continue steps until you can pull paper off of gift









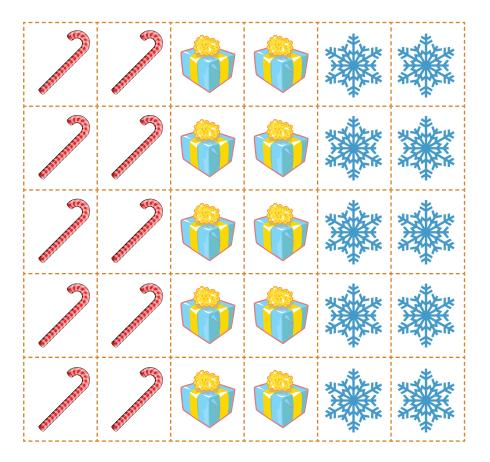








www.special-learning.com © 2013 Special Learning Inc. All rights reserved. Print and cut out the tokens. Laminate for durability. Affix one side of Velcro to the back of each token and the other side of Velcro to the blank spaces next to each step on the token board/schedule.





www.special-learning.com © 2013 Special Learning Inc. All rights reserved.